Kandiyohi County

Commercial Tobacco Profile

Commercial tobacco's toll in one year

iji

4,699

Adults smoke cigarettes







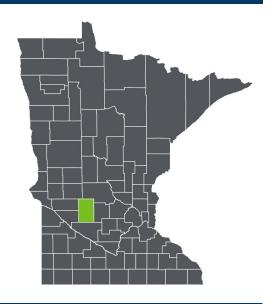
1 in 6

commercial tobacco-related deaths \$824

per person in excess medical costs

\$983

tax burden per household



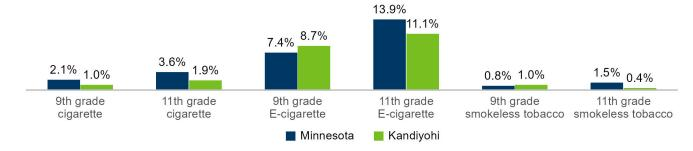
Population

Youth Adults **Total residents** 10,516 33,323

43,839

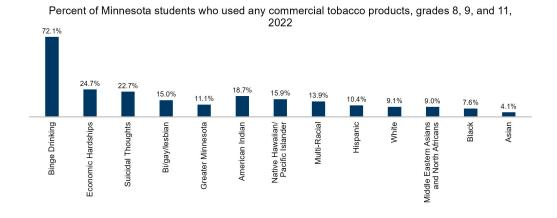
Youth commercial tobacco use

Kandiyohi County's 9th and 11th grade students compared with Minnesota students, 2022



Statewide disparities in youth commercial tobacco use

Significant disparities remain among populations historically targeted by the Tobacco Industry.



Local action for effective commercial tobacco prevention



The Minnesota Department of Health supports community driven solutions to prevent youth from starting and to help people quit.

Minnesota communities are working to:

- Raise the minimum tobacco sales age to 21 and remove purchase, use and possession penalties.
- Restrict the sale of menthol and flavored products.
- Increase product prices.
- Provide free support to quit.
- Promote smoke- and commercial-tobacco-free environments.
- Engage youth as essential partners.

Among retailers assessed in Kandiyohi County sold flavored ΔII commercial tobacco sold menthol All cigarettes sold e-cigarettes 7 in 9 in more than 10 flavors sold single 7 in 9 cigarillos sold commercial 1 in 2 **2**FOR**1** tobacco at discount prices

How the tobacco industry targets communities

- Using fruit, candy, menthol, and other flavors, as well as eye-catching packaging, to attract new users.
- Marketing products on social media and through influencers and event sponsorships
- Designing products with extreme concentrations of nicotine, which is highly addictive and can harm brain development and mental health as teens grow.
- Selling products near places youth frequent, like convenience stores, schools, community centers, libraries, and parks.
- Promoting products in ways that are easily visible to children, like on store countertops and within three feet of the floor and near candy displays.
- Keeping prices low by offering coupons, buyone-get-one deals, and other discounts.



Sources: Blue Cross and Blue Shield of Minnesota Cost of Smoking Report, MDH Vital Statistics, CDC PLACES: Local Data for Better Health, County Data, Behavioral Risk Factor Surveillance System, Minnesota Student Survey, and U.S. Census Population Estimates

Want to know more about the burden of tobacco in Minnesota? Visit www.health.mn.gov/tobacco.

